Seismic Walkdown Checklist (SWC)	N U
Equipment ID No.: 901-5	
Equipment Class: (20) Instrumentation and Control Panels and Cabinets	
Equipment Description: PANEL	
Project: Quad Cities 1 SWEL	
Location (Bldg, Elev, Room/Area): SB, 623.00 ft, ALL	
Manufacturer/Model:	
Instructions for Completing Checklist This checklist may be used to document the results of the Seismic Walkdown of an item of equipment on the SWEL. The space below each of the following questions may be used to record the results of judgments a findings. Additional space is provided at the end of this checklist for documenting other comments.	
Anchorage1. Is anchorage configuration verification required (i.e., is the item one of the 50% of SWEL items requiring such verification)?	Yes
2. Is the anchorage free of bent, broken, missing or loose hardware?	Yes
3. Is the anchorage free of corrosion that is more than mild surface oxidation?	Yes
4. Is the anchorage free of visible cracks in the concrete near the anchors?	Yes
 Is the anchorage configuration consistent with plant documentation? (Note: This question only applies if the item is one of the 50% for which an anchorage configuration verification is required.) 	Yes
6. Based on the above anchorage evaluations, is the anchorage free of potentially adverse seismic conditions? Viewed 10 of 14 anchors. Remaining anchors could not be viewed due to cabling and limitation on access. Anchors viewed matched documentation. Thus it is reasonable to conclude that the anchors match plant documentation without further verification.	Yes

Quad Cities Generating Station Unit 1 12Q0108.40-R-001 Rev. 3 Correspondence No.: RS-12-169 Sheet 2 of 3

Status:	V	N	11

Seismic Walkdown Checklist	(SWC)	Status: Y N U
Equipment ID No.:	901-5	
Equipment Class:	(20) Instrumentation and Control Panels and Cabinets	
Equipment Description:	PANEL	
Interaction Effects		
	m impact by nearby equipment or structures?	Yes
Moved chairs to satist 1405922.	factory location per seismic storage procedure. See IR	•
masonry block walls no	nt, distribution systems, ceiling tiles and lighting, and of likely to collapse onto the equipment? not visible due to drop ceilings outside of cabinet and de.	Yes
9. Do attached lines have	adequate flexibility to avoid damage?	Yes
	sismic interaction evaluations, is equipment free of smic interaction effects?	Yes
Other Adverse Conditions	1	
adversely affect the sat	nd found no adverse seismic conditions that could fety functions of the equipment? en. No adverse seismic conditions were observed.	Yes
Comments		
SEWS Anchorage Notes:		
Panel 901-5 has 14 welded or to embedded steel.	polted friction clips (4 on front, 5 in center and 5 on back) at	taching base channel
***** Seismic Walkdown Team: D. C	arter & J. Griffith - 8/20/2012	
Per Operations, no photos perm	nitted in control room.	

Quad Cities Generating Station Unit 1 12Q0108.40-R-001 Rev. 3 Correspondence No.: RS-12-169 Sheet 3 of 3

Seismic Walkdox	wn Checklist (SWC)		Status: Y N U
Equip	ment ID No.: 901-5		
Equip	oment Class: (20) Instrumentation and Control Panels and Cabi	inets	·
Equipment	Description: PANEL		
Evaluated by:	Sallet David Carter	Date: _	10/4/2012
	James Griffith	· _	10/4/2012
<u>Photos</u>			

Quad Cities Generating Station Unit 1 12Q0108.40-R-001 Rev. 3 Correspondence No.: RS-12-169 Sheet 1 of 4

Equipment ID No.: 901-61 Equipment Class: (14) Distribution Panels Equipment Description: PNL, CONTROL Project: Quad Cities 1 SWEL Location (Bildg, Elev, Room/Area): SB, 609.00 ft, ALL Manufacturer/Model: Instructions for Completing Checklist This checklist may be used to document the results of the Seismic Walkdown of an item of equipment on the SWEL. The space below each of the following questions may be used to record the results of judgments and findings. Additional space is provided at the end of this checklist for documenting other comments. Anchorage 1. Is anchorage configuration verification required (i.e., is the item one of the 50% of SWEL items requiring such verification)? 2. Is the anchorage free of bent, broken, missing or loose hardware? 4. Is the anchorage free of corrosion that is more than mild surface oxidation? 4. Is the anchorage free of visible cracks in the concrete near the anchors? 5. Is the anchorage free of visible cracks in the concrete near the anchors? 4. Is the anchorage free of visible cracks in the concrete near the anchorage configuration verification is required.) 5. Is the anchorage configuration consistent with plant documentation? (Note: This question only applies if the item is one of the 50% for which an anchorage configuration verification is required.) 6. Based on the above anchorage evaluations, is the anchorage free of Yes potentially adverse seismic conditions?	Status: Y Seismic Walkdown Checklist (SWC)] N U
Equipment Class: (14) Distribution Panels		
Equipment Description: PNL, CONTROL Project: Quad Cities 1 SWEL Location (Bldg, Elev, Room/Area): SB, 609.00 ft, ALL Manufacturer/Model: Instructions for Completing Checklist This checklist may be used to document the results of the Seismic Walkdown of an item of equipment on the SWEL. The space below each of the following questions may be used to record the results of judgments and findings. Additional space is provided at the end of this checklist for documenting other comments. Anchorage 1. Is anchorage configuration verification required (i.e., is the item one of the 50% of SWEL items requiring such verification)? 2. Is the anchorage free of bent, broken, missing or loose hardware? 3. Is the anchorage free of corrosion that is more than mild surface oxidation? 4. Is the anchorage free of visible cracks in the concrete near the anchors? 5. Is the anchorage configuration consistent with plant documentation? (Note: This question only applies if the item is one of the 50% for which an anchorage configuration verification is required.) 6. Based on the above anchorage evaluations, is the anchorage free of Potentially adverse seismic conditions?		
Project: Quad Cities 1 SWEL Location (Bidg, Elev, Room/Area): SB, 609.00 ft, ALL Manufacturer/Model: Instructions for Completing Checklist This checklist may be used to document the results of the Seismic Walkdown of an item of equipment on the SWEL. The space below each of the following questions may be used to record the results of judgments and findings. Additional space is provided at the end of this checklist for documenting other comments. Anchorage 1. Is anchorage configuration verification required (i.e., is the item one of the 50% yes of SWEL items requiring such verification)? 2. Is the anchorage free of bent, broken, missing or loose hardware? Yes 3. Is the anchorage free of corrosion that is more than mild surface oxidation? 4. Is the anchorage free of visible cracks in the concrete near the anchors? Yes 5. Is the anchorage configuration consistent with plant documentation? (Note: This question only applies if the item is one of the 50% for which an anchorage configuration verification is required.) 6. Based on the above anchorage evaluations, is the anchorage free of yes potentially adverse seismic conditions?		
Location (Bldg, Elev, Room/Area): SB, 609.00 ft, ALL Manufacturer/Model: Instructions for Completing Checklist This checklist may be used to document the results of the Seismic Walkdown of an item of equipment on the SWEL. The space below each of the following questions may be used to record the results of judgments and findings. Additional space is provided at the end of this checklist for documenting other comments. Anchorage 1. Is anchorage configuration verification required (i.e., is the item one of the 50% of SWEL items requiring such verification)? 2. Is the anchorage free of bent, broken, missing or loose hardware? 3. Is the anchorage free of corrosion that is more than mild surface oxidation? 4. Is the anchorage free of visible cracks in the concrete near the anchors? 5. Is the anchorage configuration consistent with plant documentation? (Note: Yes This question only applies if the item is one of the 50% for which an anchorage configuration verification is required.) 6. Based on the above anchorage evaluations, is the anchorage free of Yes potentially adverse seismic conditions?		H-162
Instructions for Completing Checklist This checklist may be used to document the results of the Seismic Walkdown of an item of equipment on the SWEL. The space below each of the following questions may be used to record the results of judgments and findings. Additional space is provided at the end of this checklist for documenting other comments. Anchorage 1. Is anchorage configuration verification required (i.e., is the item one of the 50% of SWEL items requiring such verification)? 2. Is the anchorage free of bent, broken, missing or loose hardware? 3. Is the anchorage free of corrosion that is more than mild surface oxidation? 4. Is the anchorage free of visible cracks in the concrete near the anchors? 5. Is the anchorage configuration consistent with plant documentation? (Note: Yes This question only applies if the item is one of the 50% for which an anchorage configuration verification is required.) 6. Based on the above anchorage evaluations, is the anchorage free of Yes potentially adverse seismic conditions?	-	
This checklist may be used to document the results of the Seismic Walkdown of an item of equipment on the SWEL. The space below each of the following questions may be used to record the results of judgments and findings. Additional space is provided at the end of this checklist for documenting other comments. Anchorage 1. Is anchorage configuration verification required (i.e., is the item one of the 50% of SWEL items requiring such verification)? 2. Is the anchorage free of bent, broken, missing or loose hardware? 3. Is the anchorage free of corrosion that is more than mild surface oxidation? 4. Is the anchorage free of visible cracks in the concrete near the anchors? 5. Is the anchorage configuration consistent with plant documentation? (Note: This question only applies if the item is one of the 50% for which an anchorage configuration verification is required.) 6. Based on the above anchorage evaluations, is the anchorage free of Yes potentially adverse seismic conditions?		
SWEL. The space below each of the following questions may be used to record the results of judgments and findings. Additional space is provided at the end of this checklist for documenting other comments. Anchorage 1. Is anchorage configuration verification required (i.e., is the item one of the 50% of SWEL items requiring such verification)? 2. Is the anchorage free of bent, broken, missing or loose hardware? 3. Is the anchorage free of corrosion that is more than mild surface oxidation? 4. Is the anchorage free of visible cracks in the concrete near the anchors? 5. Is the anchorage configuration consistent with plant documentation? (Note: Yes This question only applies if the item is one of the 50% for which an anchorage configuration verification is required.) 6. Based on the above anchorage evaluations, is the anchorage free of Yes potentially adverse seismic conditions?	Instructions for Completing Checklist	
1. Is anchorage configuration verification? Yes of SWEL items requiring such verification)? 2. Is the anchorage free of bent, broken, missing or loose hardware? 3. Is the anchorage free of corrosion that is more than mild surface oxidation? 4. Is the anchorage free of visible cracks in the concrete near the anchors? 5. Is the anchorage configuration consistent with plant documentation? (Note: This question only applies if the item is one of the 50% for which an anchorage configuration verification is required.) 6. Based on the above anchorage evaluations, is the anchorage free of yes potentially adverse seismic conditions?	SWEL. The space below each of the following questions may be used to record the results of judgments	
3. Is the anchorage free of corrosion that is more than mild surface oxidation? 4. Is the anchorage free of visible cracks in the concrete near the anchors? 5. Is the anchorage configuration consistent with plant documentation? (Note: Yes This question only applies if the item is one of the 50% for which an anchorage configuration verification is required.) 6. Based on the above anchorage evaluations, is the anchorage free of yes potentially adverse seismic conditions?	1. Is anchorage configuration verification required (i.e., is the item one of the 50%	Yes
4. Is the anchorage free of visible cracks in the concrete near the anchors? 5. Is the anchorage configuration consistent with plant documentation? (Note: Yes This question only applies if the item is one of the 50% for which an anchorage configuration verification is required.) 6. Based on the above anchorage evaluations, is the anchorage free of potentially adverse seismic conditions? Interaction Effects	2. Is the anchorage free of bent, broken, missing or loose hardware?	Yes
5. Is the anchorage configuration consistent with plant documentation? (Note: This question only applies if the item is one of the 50% for which an anchorage configuration verification is required.) 6. Based on the above anchorage evaluations, is the anchorage free of potentially adverse seismic conditions? Interaction Effects	3. Is the anchorage free of corrosion that is more than mild surface oxidation?	Yes
This question only applies if the item is one of the 50% for which an anchorage configuration verification is required.) 6. Based on the above anchorage evaluations, is the anchorage free of potentially adverse seismic conditions? Interaction Effects	4. Is the anchorage free of visible cracks in the concrete near the anchors?	Yes
potentially adverse seismic conditions? Interaction Effects	This question only applies if the item is one of the 50% for which an anchorage	Yes
		Yes
	•	Yes

Correspondence No.: RS-12-169 Sheet 2 of 4

Status: Y N U Seismic Walkdown Checklist (SWC) Equipment ID No.: 901-61 Equipment Class: (14) Distribution Panels Equipment Description: PNL, CONTROL 8. Are overhead equipment, distribution systems, ceiling tiles and lighting, and Yes masonry block walls not likely to collapse onto the equipment? 9. Do attached lines have adequate flexibility to avoid damage? Yes 10. Based on the above seismic interaction evaluations, is equipment free of Yes potentially adverse seismic interaction effects? **Other Adverse Conditions** 11. Have you looked for and found no adverse seismic conditions that could Yes adversely affect the safety functions of the equipment? Comments SEWS Anchorage Notes: Panel is 72" tall x 48"W x 10" deep mounted on 2 legs. Each leg is anchored by eight - 3/8: CEA. Seismic Walkdown Team: D. Carter & J. Griffith - 8/20/2012 いんた David Carter Date: 10/4/2012 Evaluated by: James Griffith 10/4/2012

Sheet 3 of 4

Status: Y N U


Seismic Walkdown Checklist (SWC)

Equipment ID No.: 901-61

Equipment Class: (14) Distribution Panels

Equipment Description: PNL, CONTROL

Photos



8-20-12 Quad Cities 243 (1)



8-20-12 Quad Cities 243 (3)



8-20-12 Quad Cities 243 (2)



8-20-12 Quad Cities 243 (4)

Sheet 4 of 4


Status: Y N U

Seismic Walkdown Checklist (SWC)


Equipment ID No.: 901-61

Equipment Class: _(14) Distribution Panels

Equipment Description: PNL, CONTROL



8-20-12 Quad Cities 243 (5)



8-20-12 Quad Cities 243 (6)



8-20-12 Quad Cities 243 (7)

Quad Cities Generating Station Unit 1 12Q0108.40-R-001 Rev. 3 Correspondence No.: RS-12-169 Sheet 1 of 5

Seismic Walkdown Checklist (SWC)	N U
Equipment ID No.: 901-62	
Equipment Class: (14) Distribution Panels	
Equipment Description: PNL, CONTROL	
Project: Quad Cities 1 SWEL	
Location (Bldg, Elev, Room/Area): SB, 609.00 ft, ALL	
Manufacturer/Model:	
Instructions for Completing Checklist This checklist may be used to document the results of the Seismic Walkdown of an item of equipment on t SWEL. The space below each of the following questions may be used to record the results of judgments a findings. Additional space is provided at the end of this checklist for documenting other comments.	
Anchorage 1. Is anchorage configuration verification required (i.e., is the item one of the 50% of SWEL items requiring such verification)?	Yes
Is the anchorage free of bent, broken, missing or loose hardware?	Yes
	100
Multiple stacked washers at some anchors judged to be acceptable.	
3. Is the anchorage free of corrosion that is more than mild surface oxidation?	Yes
4. Is the anchorage free of visible cracks in the concrete near the anchors?	Yes
 Is the anchorage configuration consistent with plant documentation? (Note: This question only applies if the item is one of the 50% for which an anchorage configuration verification is required.) 	Yes
6. Based on the above anchorage evaluations, is the anchorage free of potentially adverse seismic conditions?	Yes
Interaction Effects	
7. Are soft targets free from impact by nearby equipment or structures?	Yes

Seism	ic Walkdown Check	ist (SWC)		Status: Y N U
	Equipment ID N	o.: 901-62		
	Equipment Cla	s: (14) Distribution Panels		
	Equipment Description	n: PNL, CONTROL		
8.		ment, distribution systems, ceiling not likely to collapse onto the ed		Yes
			•	
9.	Do attached lines h	ave adequate flexibility to avoid d	amage?	Yes
10.		seismic interaction evaluations, seismic interaction effects?	is equipment free of	Yes
Other	Adverse Conditions			
	Have you looked fo	and found no adverse seismic c safety functions of the equipmen		Yes
Comm SEWS	nents Anchorage Notes:			
Panel	is 72" tall x 48"W x 10	deep mounted on 2 legs. Each	leg is anchored by eight - 3	8/8" CEA.
***** Seismi	ic Walkdown Team: [. Carter & J. Griffith - 8/20/2012		·
Evalua	nted by: Quill	David Carter	Date:	10/4/2012
	A som	James Griffith		10/4/2012


Seismic Walkdown Checklist (SWC)

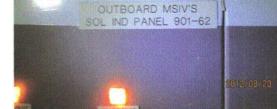
Equipment ID No.: 901-62

Equipment Class: (14) Distribution Panels

Equipment Description: PNL, CONTROL


Photos





8-20-12 Quad Cities 250 (1)





8-20-12 Quad Cities 250 (3)

8-20-12 Quad Cities 250 (4)

Seismic Walkdown Checklist (SWC)

Equipment ID No.: 901-62

Equipment Class: (14) Distribution Panels

Equipment Description: PNL, CONTROL





8-20-12 Quad Cities 250 (6)





8-20-12 Quad Cities 250 (8)

Quad Cities Generating Station Unit 1 12Q0108.40-R-001 Rev. 3 Correspondence No.: RS-12-169

Sheet 5 of 5

Status: Y N U

Seismic Walkdown Checklist (SWC)

Equipment ID No.: 901-62

Equipment Class: (14) Distribution Panels

Equipment Description: PNL, CONTROL



8-20-12 Quad Cities 250 (9)



Area Walk-By Checklists (AWCs)

Table D-1 provides the building, elevation, and location of each area as well as a list of SWEL items associated with each area, and page numbers of each Area Walk-By Checklist.

Table D-1. Summary of Area Walk-By Checklists

AWC- U1-xx	BUILDING	ELEVATION	LOCATION	BASE COMPONENT ID	PAGE
1	Turbine	615		1-7800-18-2	D - 4
2	Turbine	615	Battery Charger Room	1-8300-1, 1-8350, 250VDC MCC 1	D - 10
3	Turbine	628	Battery Room	125 VDC BATT 1, 250 VDC BATT 1	D - 18
4	Turbine	615	B HVAC Room	1/2-9400-102	D - 21
5	Reactor	647		1-1601-23-AO, 1-1601-24-AO	D - 25
6	Turbine	547	1D RHRSW Vault	1-3903, 1-5749	D - 31
7	Reactor	554	Torus - Top of Bay 4	1-1601-21	D - 37
8	Diesel	595	DG Day Tank Room	1-5202	D - 45
9	Diesel	595	DG Room	1-4600A, 1-4604, 1-4605, 1- 4641-42A, 1-4699-226, 1-5203, 1-5727, 1-6601, 1-6654, 1- 6661A, 2251-10, 2251-113	D - 50
10	Reactor	595	!	1-7800-18195	D - 57
11	Reactor	554	1A CS/RCIC Pump Room	1-5748A	D - 62
12	Reactor	554		2201-59A	D - 67
13	Service	609	Cable Spreading Room	2201-73A, 901-61, 901-62	D - 84
14	Reactor	623		1-8801A-AO, 2201-32	D - 91
15	Reactor	554	Torus	1-0302-22A, 1-1001-22A, 1-1001- 29A, 1-1001-34A, 1-2001-3	D - 103
16	Reactor	595	North CRD/HCU Bank	1-0302-21A, 1-0305-125-34-03, 1-0305-125-34-35, 1-0305-126-34-03, 1-0305-126-34-35, 1-0305-127-34-35, 1-0305-34-03, 1-0305-34-35, 2201-7	D - 119
17	Reactor	595	South CRD/HCU Bank	1-0302-19A, 1-0302-20A, 1-0305-125-26-31, 1-0305-125-30-03, 1-0305-126-26-31, 1-0305-126-30-03, 1-0305-127-26-31, 1-0305-127-30-03, 1-0305-26-31, 1-0305-30-03, 1-1601-57-MO, 2201-8	
18	Service	595	AEER	901-33, 901-39	D - 140
19	Service	623	Control Room	901-3, 901-5	D - 145
20	Turbine	639, 647		1-6705-13-1, 1-7100, 1-7100-18, 2251-86	D - 147
21	Turbine	639		2251-87	D - 155
22	Turbine	547		1-1001-65A, 1-5745A	D - 160
23	Reactor	623	:	1-7800-18-1B, 1-7800-19-1, 250VDC MCC 1A	D - 166

AWC- U1-xx	BUILDING	ELEVATION	LOCATION	BASE COMPONENT ID	PAGE
24	Reactor	554	HPCI Room	1-2301-14-MO, 1-2301-29-AO, 1-2301-31-AO, 1-2301-35-MO, 1-2301-3-MO, 1-2301-49-MO, 1-2301-6-MO, 1-2302, 1-2304, 1-2308, 1-2310, 1-2399-15-PCV, 1-5747, 2201-29A	D - 176
25	Reactor	580	1B RHR Corner Room - Gallery Level	1-1001-165B, 1-1003B	D - 183
26	Reactor	554	1B RHR Corner Room - Basement Level	1-1001-145C, 1-1001-166B, 1- 1001-16B, 1-1002C	D - 190
OUTA GE				1-0203-1A-1, 1-0203-3A, 1-0203- 4A, 1-0220-45, 1-1201-2, 1-1201- 5, 1-1301-16-MO, 1-1301-17- MO, 1-0203-0001AH25	

٩r	ea W	Valk-By Checklist (AWC)	
	Loc	cation (Bldg, Elev, Room/Area): AWC-U1-01	
ns		ctions for Completing Checklist	
sp.	ace I	necklist may be used to document the results of the Area Walk-By near one or more SWEL items. The below each of the following questions may be used to record the results of judgments and findings. In all space is provided at the end of this checklist for documenting other comments.	ne
	1.	Does anchorage of equipment in the area appear to be free of potentially adverse seismic conditions (if visible without necessarily opening cabinets)?	Yes
	2.	Does anchorage of equipment in the area appear to be free of significant degraded conditions?	Yes
	3.	Based on a visual inspection from the floor, do the cable/conduit raceways and HVAC ducting appear to be free of potentially adverse seismic conditions (e.g., condition of supports is adequate and fill conditions of cable trays appear to be inside acceptable limits)? Minor bends in hanger rods judged to be acceptable.	Yes
	4.	Does it appear that the area is free of potentially adverse seismic spatial interactions with other equipment in the area (e.g., ceiling tiles and lighting)?	Yes
	5.	Does it appear that the area is free of potentially adverse seismic interactions that could cause flooding or spray in the area? Threaded fire piping well-supported. Judged to be acceptable.	Yes
	6.	Does it appear that the area is free of potentially adverse seismic interactions that could cause a fire in the area? Hydrogen piping welded and well-supported; judged to be acceptable. Metal oil rag bin covered and judged to be acceptable.	Yes
	7.	Does it appear that the area is free of potentially adverse seismic interactions associated with housekeeping practices, storage of portable equipment, and temporary installations (e.g., scaffolding, lead shielding)? Storage issue corrected during walkdown. See IR 1405922.	Yes

Sheet 2 of 6

Status: Y N U

Area Walk-By Checklist (AWC)

Location (Bldg, Elev, Room/Area): AWC-U1-01

Have you looked for and found no other seismic conditions that could adversely affect the safety functions of the equipment in the area? Contact between fire pipe and hydrogen pipe judged to be acceptable due to line flexibility.

Yes

Proximity between hydrogen pipe and gray pipe judged to be acceptable due to line flexibility.

Recorder at MCC-15-1 restrained from contact by cable pile; judged to be acceptable.

Comments

Seismic Walkdown Team: D. Carter & J. Griffith - 8/20/2012

Evaluated by:


Islat David Carter

Date: 10/4/2012

James Griffith

10/4/2012

Photos





8-20-12 Quad Cities 011 (10)

Sheet 3 of 6

Status: Y N U

Area Walk-By Checklist (AWC)






8-20-12 Quad Cities 011 (11)

8-20-12 Quad Cities 011 (12)

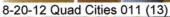
Area Walk-By Checklist (AWC)

Location (Bldg, Elev, Room/Area): AWC-U1-01



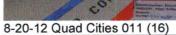


8-20-12 Quad Cities 011 (14)



8-20-12 Quad Cities 011 (15)





2012/06/20 09:44

Area Walk-By Checklist (AWC)



8-20-12 Quad Cities 011 (17)





8-20-12 Quad Cities 011 (3)



8-20-12 Quad Cities 011 (4)



8-20-12 Quad Cities 011 (5)



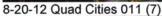
8-20-12 Quad Cities 011 (6)

Sheet 6 of 6

Status: Y N U

Area Walk-By Checklist (AWC)







8-20-12 Quad Cities 011 (8)



8-20-12 Quad Cities 011 (9)

Quad Cities Generating Station Unit 1 12Q0108.40-R-001 Rev. 3 Correspondence No.: RS-12-169 Sheet 1 of 8

Status: Y N U

Area Walk-By Checklist (AWC)

Loc	cation (Bldg, Elev, Room/Area): AWC-U1-02	
	ctions for Completing Checklist	
space I	necklist may be used to document the results of the Area Walk-By near one or more SWEL items, below each of the following questions may be used to record the results of judgments and finding that space is provided at the end of this checklist for documenting other comments.	
1.	Does anchorage of equipment in the area appear to be free of potentially adverse seismic conditions (if visible without necessarily opening cabinets)?	Yes
2.	Does anchorage of equipment in the area appear to be free of significant degraded conditions? Cracks in floor in vicinity of equipment anchorage. Cracks are sufficient distance to not affect the anchor capacity. Judged to be acceptable.	Yes
3.	Crack in floor near anchor for cable tray support. Support is attached to the slab with multiple anchors and judged to be adequate. Based on a visual inspection from the floor, do the cable/conduit raceways and HVAC ducting appear to be free of potentially adverse seismic conditions (e.g., condition of supports is adequate and fill conditions of cable trays appear to be inside acceptable limits)?	Yes
4 .	Does it appear that the area is free of potentially adverse seismic spatial interactions with other equipment in the area (e.g., ceiling tiles and lighting)?	Yes
5.	Does it appear that the area is free of potentially adverse seismic interactions that could cause flooding or spray in the area? Heating line well-supported and judged to be acceptable.	Yes
6.	Does it appear that the area is free of potentially adverse seismic interactions that could cause a fire in the area?	Yes
7.	Does it appear that the area is free of potentially adverse seismic interactions associated with housekeeping practices, storage of portable equipment, and temporary installations (e.g., scaffolding, lead shielding)?	Yes

Sheet 2 of 8

Status: Y N U

Area Walk-By Checklist (AWC)

Location (Bldg, Elev, Room/Area): AWC-U1-02

Have you looked for and found no other seismic conditions that could adversely affect the safety functions of the equipment in the area? Most rainhoods for equipment are dented. Dents will not adversely affect the equipment operation.

Yes

Several sheet metal screws missing from 1B-1. Sufficient remaining screws in place. Judged to be acceptable. See IR 1403074.

Comments

Seismic Walkdown Team: D. Carter & J. Griffith - 8/20/2012

Evaluated by:


Saddlat David Carter

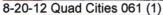
Date: 10/16/2012


James Griffith

10/16/2012

Photos







8-20-12 Quad Cities 061 (10)

Area Walk-By Checklist (AWC)

Location (Bldg, Elev, Room/Area): AWC-U1-02



8-20-12 Quad Cities 061 (11)



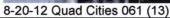
8-20-12 Quad Cities 061 (12)

Correspondence No.: RS-12-169 Sheet 4 of 8

Status: Y N U

Area Walk-By Checklist (AWC)







8-20-12 Quad Cities 061 (14)

Sheet 5 of 8

Status: Y N U

Area Walk-By Checklist (AWC)

Location (Bldg, Elev, Room/Area): AWC-U1-02





8-20-12 Quad Cities 061 (16)

8-20-12 Quad Cities 061 (15)

Area Walk-By Checklist (AWC)



8-20-12 Quad Cities 061 (2)



8-20-12 Quad Cities 061 (3)

Area Walk-By Checklist (AWC)



8-20-12 Quad Cities 061 (4)



8-20-12 Quad Cities 061 (6)



8-20-12 Quad Cities 061 (5)



8-20-12 Quad Cities 061 (7)

Area Walk-By Checklist (AWC)





8-20-12 Quad Cities 061 (8)

8-20-12 Quad Cities 061 (9)

Correspondence No.: RS-12-169

Sheet 1 of 3

Status: Y N U

Area Walk-By Checklist (AWC)

Location (Bldg, Elev, Room/Area): AWC-U1-03 Instructions for Completing Checklist This checklist may be used to document the results of the Area Walk-By near one or more SWEL items. The space below each of the following questions may be used to record the results of judgments and findings. Additional space is provided at the end of this checklist for documenting other comments. 1. Does anchorage of equipment in the area appear to be free of potentially Yes adverse seismic conditions (if visible without necessarily opening cabinets)? 2. Does anchorage of equipment in the area appear to be free of significant Yes degraded conditions? 3. Based on a visual inspection from the floor, do the cable/conduit raceways and Yes HVAC ducting appear to be free of potentially adverse seismic conditions (e.g., condition of supports is adequate and fill conditions of cable trays appear to be inside acceptable limits)? 4. Does it appear that the area is free of potentially adverse seismic spatial Yes interactions with other equipment in the area (e.g., ceiling tiles and lighting)? 5. Does it appear that the area is free of potentially adverse seismic interactions Yes that could cause flooding or spray in the area? Threaded fire piping well-supported. Judged to be adequate. 6. Does it appear that the area is free of potentially adverse seismic interactions Yes that could cause a fire in the area? 7. Does it appear that the area is free of potentially adverse seismic interactions Yes associated with housekeeping practices, storage of portable equipment, and temporary installations (e.g., scaffolding, lead shielding)?

Area Walk-By Checklist (AWC)

Location (Bldg, Elev, Room/Area): AWC-U1-03

Have you looked for and found no other seismic conditions that could adversely affect the safety functions of the equipment in the area?

Yes

Comments

Seismic Walkdown Team: D. Carter & J. Griffith - 8/20/2012

Evaluated by:


Salllat David Carter

Date: 10/4/2012

James Griffith

10/4/2012

Photos





8-20-12 Quad Cities 094 (2)

8-20-12 Quad Cities 094 (1)


Area Walk-By Checklist (AWC)

8-20-12 Quad Cities 094 (3)





8-20-12 Quad Cities 094 (7)



8-20-12 Quad Cities 094 (6)



8-20-12 Quad Cities 094 (8)

Status:	Υ	N	U
---------	---	---	---

trea waik-by Checklist (Awc)		
Loc	cation (Bldg, Elev, Room/Area): AWC-U1-04	
nstruc	tions for Completing Checklist	
This checklist may be used to document the results of the Area Walk-By near one or more SWEL items. The pace below each of the following questions may be used to record the results of judgments and findings. Additional space is provided at the end of this checklist for documenting other comments.		
1.	Does anchorage of equipment in the area appear to be free of potentially adverse seismic conditions (if visible without necessarily opening cabinets)?	Yes
2.	Does anchorage of equipment in the area appear to be free of significant degraded conditions?	Yes
3.	Based on a visual inspection from the floor, do the cable/conduit raceways and HVAC ducting appear to be free of potentially adverse seismic conditions (e.g., condition of supports is adequate and fill conditions of cable trays appear to be inside acceptable limits)?	Yes
4.	Does it appear that the area is free of potentially adverse seismic spatial interactions with other equipment in the area (e.g., ceiling tiles and lighting)? Flexible tube near insulated pipe judged to be acceptable.	Yes
5.	Does it appear that the area is free of potentially adverse seismic interactions that could cause flooding or spray in the area?	Yes
6.	Does it appear that the area is free of potentially adverse seismic interactions that could cause a fire in the area?	Yes
7.	Does it appear that the area is free of potentially adverse seismic interactions associated with housekeeping practices, storage of portable equipment, and temporary installations (e.g., scaffolding, lead shielding)? Storage issue corrected during walk-by. See IR 1405922.	Yes

Sheet 2 of 4

Status: Y N U

Area Walk-By Checklist (AWC)

Location (Bldg, Elev, Room/Area): AWC-U1-04

8. Have you looked for and found no other seismic conditions that could adversely affect the safety functions of the equipment in the area?

Yes

Comments

Seismic Walkdown Team: D. Carter & J. Griffith - 8/20/2012

Evaluated by:

Saddlet David Carter

Date: 10/4/2012


James Griffith

10/4/2012

Photos



8-20-12 Quad Cities 112 (1)



8-20-12 Quad Cities 112 (10)

Area Walk-By Checklist (AWC)



8-20-12 Quad Cities 112 (2)



8-20-12 Quad Cities 112 (3)



8-20-12 Quad Cities 112 (4)



8-20-12 Quad Cities 112 (5)



8-20-12 Quad Cities 112 (6)



8-20-12 Quad Cities 112 (7)

Area Walk-By Checklist (AWC)





8-20-12 Quad Cities 112 (8)

8-20-12 Quad Cities 112 (9)

Status:	Υ	N	U

Area v	vaik-by Checklist (AVVC)	
Lo	cation (Bldg, Elev, Room/Area): AWC-U1-05	
Instru	ctions for Completing Checklist	
space	necklist may be used to document the results of the Area Walk-By near one or more SWEL items. The below each of the following questions may be used to record the results of judgments and findings. In all space is provided at the end of this checklist for documenting other comments.	he
1.	Does anchorage of equipment in the area appear to be free of potentially adverse seismic conditions (if visible without necessarily opening cabinets)?	Yes
2.	Does anchorage of equipment in the area appear to be free of significant degraded conditions?	Yes
3.	Based on a visual inspection from the floor, do the cable/conduit raceways and HVAC ducting appear to be free of potentially adverse seismic conditions (e.g., condition of supports is adequate and fill conditions of cable trays appear to be inside acceptable limits)?	Yes
. 4.	Does it appear that the area is free of potentially adverse seismic spatial interactions with other equipment in the area (e.g., ceiling tiles and lighting)?	Yes
		·
5.	Does it appear that the area is free of potentially adverse seismic interactions that could cause flooding or spray in the area? Fire piping well-supported. Judged to be acceptable.	Yes
6.	Does it appear that the area is free of potentially adverse seismic interactions that could cause a fire in the area?	Yes
7.	Does it appear that the area is free of potentially adverse seismic interactions associated with housekeeping practices, storage of portable equipment, and temporary installations (e.g., scaffolding, lead shielding)? Cart with wheels chocked located near sample panel for chemistry (non seismic) judged to be acceptable.	Yes

Sheet 2 of 6

Status: Y N U

Area Walk-By Checklist (AWC)

Location (Bldg, Elev, Room/Area): AWC-U1-05

8. Have you looked for and found no other seismic conditions that could adversely affect the safety functions of the equipment in the area?

Yes

Comments

Seismic Walkdown Team: D. Carter & J. Griffith - 8/21/2012

Evaluated by:

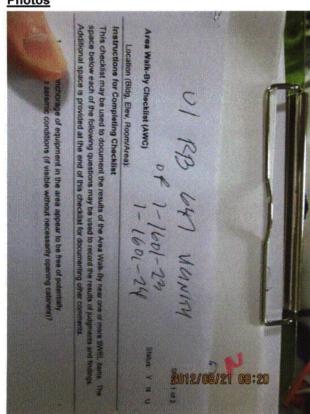
David Carter

Date: 10/4/2012

James Griffith

10/4/2012

Photos







8-21-12 Quad Cities 018

Area Walk-By Checklist (AWC)



8-21-12 Quad Cities 019



8-21-12 Quad Cities 020

2012/08/21 00:22

8-21-12 Quad Cities 022



8-21-12 Quad Cities 021

Area Walk-By Checklist (AWC)



8-21-12 Quad Cities 023



8-21-12 Quad Cities 024



8-21-12 Quad Cities 025



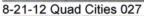
8-21-12 Quad Cities 026

Area Walk-By Checklist (AWC)

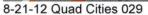




8-21-12 Quad Cities 028









8-21-12 Quad Cities 030

Quad Cities Generating Station Unit 1 12Q0108.40-R-001 Rev. 3 Correspondence No.: RS-12-169 Sheet 6 of 6

Status: Y N U

Area Walk-By Checklist (AWC)



8-21-12 Quad Cities 031

Sheet 1 of 6

Status:	Y	N	U

Area Walk-By Checklist (AWC)

Location (Bldg, Elev, Room/Area): AWC-U1-06 Instructions for Completing Checklist This checklist may be used to document the results of the Area Walk-By near one or more SWEL items. The space below each of the following questions may be used to record the results of judgments and findings. Additional space is provided at the end of this checklist for documenting other comments. 1. Does anchorage of equipment in the area appear to be free of potentially Yes adverse seismic conditions (if visible without necessarily opening cabinets)? Does anchorage of equipment in the area appear to be free of significant Yes degraded conditions? Minor corrosion on some anchorage in area. Judged to be acceptable. Based on a visual inspection from the floor, do the cable/conduit raceways and Yes HVAC ducting appear to be free of potentially adverse seismic conditions (e.g., condition of supports is adequate and fill conditions of cable trays appear to be inside acceptable limits)? 4. Does it appear that the area is free of potentially adverse seismic spatial Yes interactions with other equipment in the area (e.g., ceiling tiles and lighting)? Open S-hooks on light fixture above 1-1001-65D. Hard-wired cord at open Shook end, and swing restrained by robust targets. Judged to be acceptable. Open S-hooks on light fixture above 1-1001-1D and 1-4941-2C-LS. Both items are robust targets. Strut and power cord would decelerate light fixture movement. Judged to be acceptable. See IR 1403082. Does it appear that the area is free of potentially adverse seismic interactions Yes that could cause flooding or spray in the area? Flood vault with well-supported piping. Does it appear that the area is free of potentially adverse seismic interactions Yes that could cause a fire in the area? Does it appear that the area is free of potentially adverse seismic interactions Yes associated with housekeeping practices, storage of portable equipment, and temporary installations (e.g., scaffolding, lead shielding)?

Area Walk-By Checklist (AWC)

Location (Bldg, Elev, Room/Area): AWC-U1-06

8. Have you looked for and found no other seismic conditions that could adversely affect the safety functions of the equipment in the area?

Yes

Comments

Seismic Walkdown Team: D. Carter & J. Griffith - 8/21/2012

Evaluated by:

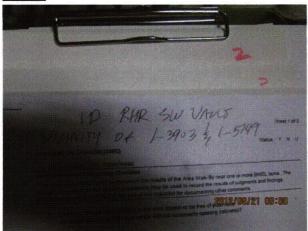
Dallet David Carter

Date: 10/4/2012


James Griffith

10/4/2012

Photos



8-21-12 Quad Cities 055



8-21-12 Quad Cities 056

Area Walk-By Checklist (AWC)



2012/09/21 09:01

8-21-12 Quad Cities 057

8-21-12 Quad Cities 058

Area Walk-By Checklist (AWC)






8-21-12 Quad Cities 059


8-21-12 Quad Cities 060


Area Walk-By Checklist (AWC)





8-21-12 Quad Cities 062





8-21-12 Quad Cities 064

Area Walk-By Checklist (AWC)



8-21-12 Quad Cities 065



8-21-12 Quad Cities 066



8-21-12 Quad Cities 067



8-21-12 Quad Cities 068

Correspondence No.: RS-12-169

Sheet 1 of 8

Status: Y N U

Area Walk-By Checklist (AWC)

Location (Bldg, Elev, Room/Area): AWC-U1-07 Instructions for Completing Checklist This checklist may be used to document the results of the Area Walk-By near one or more SWEL items. The space below each of the following questions may be used to record the results of judgments and findings. Additional space is provided at the end of this checklist for documenting other comments. Does anchorage of equipment in the area appear to be free of potentially Yes adverse seismic conditions (if visible without necessarily opening cabinets)? 2. Does anchorage of equipment in the area appear to be free of significant Yes degraded conditions? Spring hanger is anchored to W-shape beam. The beam has some local torsional warping distortion near the anchorage point. The distortion is small, and the spring hanger itself is not distorted. The distortion is judged to have happened while the stiffener plate was welded to the beam and is not due to the load of the hanging pipe. Beam is judged to be acceptable. Based on a visual inspection from the floor, do the cable/conduit raceways and Yes HVAC ducting appear to be free of potentially adverse seismic conditions (e.g., condition of supports is adequate and fill conditions of cable trays appear to be inside acceptable limits)? Rod hangers in contact with insulated pipes in various locations. Hangers flexible, insulation would absorb seismic impact. Judged to be acceptable. Does it appear that the area is free of potentially adverse seismic spatial Yes interactions with other equipment in the area (e.g., ceiling tiles and lighting)? Temporary staged light fixtures adequately restrained with zip-ties and would only impact robust targets. Judged to be acceptable. Does it appear that the area is free of potentially adverse seismic interactions Yes that could cause flooding or spray in the area? All visible pipes are welded. 6. Does it appear that the area is free of potentially adverse seismic interactions Yes that could cause a fire in the area? Staged wooden blocks, plastic trash, and oil rag on gallery floor. Small amount of flammable material judged to be acceptable. Does it appear that the area is free of potentially adverse seismic interactions Yes associated with housekeeping practices, storage of portable equipment, and temporary installations (e.g., scaffolding, lead shielding)? Various tools, buckets, etc. lying in staging area on gallery floor. Items would not impact safety-related equipment. Judged to be acceptable.

Correspondence No.: RS-12-169 Sheet 2 of 8

Status: Y N U

Area Walk-By Checklist (AWC)

Location (Bldg, Elev, Room/Area): AWC-U1-07

8. Have you looked for and found no other seismic conditions that could adversely affect the safety functions of the equipment in the area? Various pipes, tubes, and conduits in close proximity with one another. All are flexible. Judged to be acceptable.

Yes

Comments

Seismic Walkdown Team: J.Kim & M. Wodarcyk - 9/5/2012


Evaluated by:

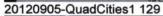
Date: 10/12/2012

M. Wodarcyk

10/12/2012

Photos









20120905-QuadCities1 133



Area Walk-By Checklist (AWC)


Location (Bldg, Elev, Room/Area): AWC-U1-07 20120905-QuadCities1 134

20120905-QuadCities1 135



20120905-QuadCities1 136





20120905-QuadCities1 138



20120905-QuadCities1 139




20120905-QuadCities1 140



20120905-QuadCities1 141

Area Walk-By Checklist (AWC)

20120905-QuadCities1 146



20120905-QuadCities1 147

Sheet 5 of 8

Status: Y N U


Area Walk-By Checklist (AWC)



20120905-QuadCities1 148



20120905-QuadCities1 149



20120905-QuadCities1 150



20120905-QuadCities1 151



20120905-QuadCities1 152



20120905-QuadCities1 153

Sheet 6 of 8

Status: Y N U


Area Walk-By Checklist (AWC)




20120905-QuadCities1 154




20120905-QuadCities1 155



20120905-QuadCities1 156



20120905-QuadCities1 157



20120905-QuadCities1 158



20120905-QuadCities1 159

Area Walk-By Checklist (AWC)



20120905-QuadCities1 160



20120905-QuadCities1 161



20120905-QuadCities1 162



20120905-QuadCities1 163



20120905-QuadCities1 164



20120905-QuadCities1 165

Area Walk-By Checklist (AWC)



20120905-QuadCities1 166



20120905-QuadCities1 167



20120905-QuadCities1 168

Status:	Y	N	U
			_

Area Walk-By Checklist (AWC)

Loc	cation (Bldg, Elev, Room/Area): AWC-U1-08	
	tions for Completing Checklist	
space b	ecklist may be used to document the results of the Area Walk-By near one or more SWEL items. The below each of the following questions may be used to record the results of judgments and findings. nal space is provided at the end of this checklist for documenting other comments.	e
1.	Does anchorage of equipment in the area appear to be free of potentially adverse seismic conditions (if visible without necessarily opening cabinets)?	Yes
2.	Does anchorage of equipment in the area appear to be free of significant degraded conditions?	Yes
3.	Based on a visual inspection from the floor, do the cable/conduit raceways and HVAC ducting appear to be free of potentially adverse seismic conditions (e.g., condition of supports is adequate and fill conditions of cable trays appear to be inside acceptable limits)?	Yes
4.	Does it appear that the area is free of potentially adverse seismic spatial interactions with other equipment in the area (e.g., ceiling tiles and lighting)? Flexible, rugged pipe in contact with bottom of concrete beam. Judged to be acceptable.	Yes
5.	Does it appear that the area is free of potentially adverse seismic interactions that could cause flooding or spray in the area? Fire piping well-supported with rod hangers that have minor bends.	Yes
6.	Does it appear that the area is free of potentially adverse seismic interactions that could cause a fire in the area? Oil absorbing cloth with minor amount of oil judged to be acceptable.	Yes
7.	Does it appear that the area is free of potentially adverse seismic interactions associated with housekeeping practices, storage of portable equipment, and temporary installations (e.g., scaffolding, lead shielding)?	Yes

Area Walk-By Checklist (AWC)

Location (Bldg, Elev, Room/Area): AWC-U1-08

8. Have you looked for and found no other seismic conditions that could adversely affect the safety functions of the equipment in the area?

Yes

Comments

Seismic Walkdown Team: D. Carter & J. Griffith - 8/21/2012

Evaluated by:


Sadslat David Carter

Date: 10/4/2012

James Griffith

10/4/2012

Photos







8-21-12 Quad Cities 165

Area Walk-By Checklist (AWC)




8-21-12 Quad Cities 166



8-21-12 Quad Cities 168





8-21-12 Quad Cities 169

Area Walk-By Checklist (AWC)

Location (Bldg, Elev, Room/Area): AWC-U1-08



8-21-12 Quad Cities 170



8-21-12 Quad Cities 171



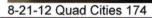
8-21-12 Quad Cities 172



8-21-12 Quad Cities 173

Area Walk-By Checklist (AWC)







8-21-12 Quad Cities 175

Sheet 1 of 7

Status:	Y	N	U
Status.		1.4	U

Area Walk-By Checklist (AWC)

Location (Bldg, Elev, Room/Area): AWC-U1-09 Instructions for Completing Checklist This checklist may be used to document the results of the Area Walk-By near one or more SWEL items. The space below each of the following questions may be used to record the results of judgments and findings. Additional space is provided at the end of this checklist for documenting other comments. 1. Does anchorage of equipment in the area appear to be free of potentially Yes adverse seismic conditions (if visible without necessarily opening cabinets)? 2. Does anchorage of equipment in the area appear to be free of significant Yes degraded conditions? 3. Based on a visual inspection from the floor, do the cable/conduit raceways and Yes HVAC ducting appear to be free of potentially adverse seismic conditions (e.g., condition of supports is adequate and fill conditions of cable trays appear to be inside acceptable limits)? 4. Does it appear that the area is free of potentially adverse seismic spatial Yes interactions with other equipment in the area (e.g., ceiling tiles and lighting)? Overhead light fixtures judged to be acceptable. Several instances of flexible, robust pipes and conduits in contact. Judged to be acceptable. Does it appear that the area is free of potentially adverse seismic interactions Yes that could cause flooding or spray in the area? Most fire piping is carbon dioxide. Balance of piping is well-supported. 6. Does it appear that the area is free of potentially adverse seismic interactions Yes that could cause a fire in the area? Metal oil rag bin with cover judged to be acceptable.

7. Does it appear that the area is free of potentially adverse seismic interactions associated with housekeeping practices, storage of portable equipment, and temporary installations (e.g., scaffolding, lead shielding)? Storage issue corrected during walkdown.

Yes

Sheet 2 of 7

	_		
Status:	Y	Ν	U

Area Walk-By Checklist (AWC)

Location (Bldg, Elev, Room/Area): AWC-U1-09

Have you looked for and found no other seismic conditions that could adversely affect the safety functions of the equipment in the area? Panel 2251-12 missing 2 rear panel assembly screws. Due to preponderance of remaining fasteners present (15), panel. Judged to be acceptable.

Yes

See IR 1403076.

Comments

Seismic Walkdown Team: D. Carter & J. Griffith - 8/21/2012

Evaluated by:

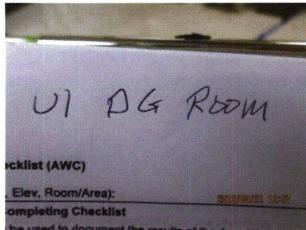
Salllat David Carter

Date: 10/12/2012

James Griffith

10/12/2012

Photos



8-21-12 Quad Cities 176



8-21-12 Quad Cities 177

Sheet 3 of 7

Status: Y N U

Area Walk-By Checklist (AWC)





8-21-12 Quad Cities 178

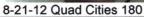
8-21-12 Quad Cities 179


Sheet 4 of 7

Status: Y N U

Area Walk-By Checklist (AWC)







8-21-12 Quad Cities 181

Area Walk-By Checklist (AWC)



8-21-12 Quad Cities 182



8-21-12 Quad Cities 184



8-21-12 Quad Cities 183



8-21-12 Quad Cities 185

Area Walk-By Checklist (AWC)





8-21-12 Quad Cities 188



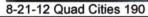
8-21-12 Quad Cities 187



8-21-12 Quad Cities 189

Area Walk-By Checklist (AWC)







8-21-12 Quad Cities 191